

Issue 25, 2016 **Founded by Betty Debnam**

Next Week: Yo-yos!

Safe Fun With **Fireworks**



Mini Fact:

Fireworks designers use chemicals to create different colors, including lime green and turquoise.

On July 4, our country celebrates its 240th birthday. Many of us will honor Independence Day with cookouts, reunions and fireworks.

Fireworks history

Today, the fireworks shows we watch may be controlled by high-tech computer equipment. They sometimes have music that plays along with the explosions.

But fireworks have been a part of celebrations for centuries. In many ways, fireworks haven't changed much.

Most experts agree that the Chinese probably invented fireworks more than

1,000 years ago. Colonists from England and Europe probably brought them when they settled in America.

"Illuminations," the Colonists' word for fireworks, were used at the celebration of the new country on July 4, 1776.

Be careful

Fireworks are exciting and fun, but they have to be used carefully. In 2014, about 10,000 people were injured by fireworks.

Washington, D.C. Make sure you know how to safely use fireworks and have adults nearby to help. Of course, the safest way to enjoy fireworks is to let the professionals put on the show for you.

Safety spelled out



• Fire is always dangerous. Be careful with lighters, punks and sparklers.



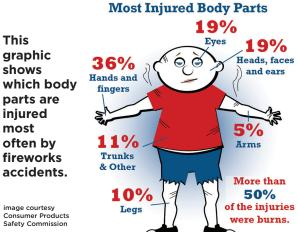
Never use **Illegal** fireworks.



Never Re-light a "dud" firework. Wait 20 minutes and then soak it in water.



Eye protection should be worn when using fireworks.





 Have a bucket of Water to put used fireworks in.



 Light only One firework at a time.



 Read the directions on fireworks and use them as intended.



 Kids should be supervised by adults when using fireworks.



 It is not Safe to point fireworks at other people or animals.

Make a plan with your family about the fireworks safety rules you will follow on July 4. Hang up this issue of The Mini Page to help you remember how to stay safe.



Resources

On the Web:

• bit.ly/1VITIUa

• 1.usa.gov/1TjIe2O

At the library:

- "The Explosive Story of Fireworks!" by Kama Einhorn
- "How It Happens at the Fireworks Factory" by Megan Rocker

Try 'n' Find

Words that remind us of fireworks are hidden in this puzzle. Some words are hidden backward. See if you can find:

At the first

Cleveland in

1885, fireworks

celebration in

were part of the

The Mini Page® © 2016 Universal Uclick

inauguration of

President Grover

ADULTS, BUCKET, CELEBRATION, CHINESE, DAY, DIRECTIONS, DUD, EXPLOSION, EYE, FIREWORKS, INDEPENDENCE. INJURY, PROTECTION, PUNK, SAFETY, SHOW, SPARKLER, WATER.

NOISOLPXEVBEYEE INJURYDCHINES RKNUPADULTSMDA R 0 R W U EKC U B R Ε Т Т JQSKRO RMECNEDNEPED ELEBRATIONPZ

instant)

• 2 cups reduced-fat

• 1 (12-ounce) tub fat-

free whipped topping

• 1 cup shredded coconut

Cook's Corner **Pineapple Pudding Cake**

You'll need:

• 1 box yellow cake mix

7. place to shop (5) _

- 3 whole eggs
- 1 (15.25-ounce) can crushed pineapple (with juice)
- 1 (1-ounce) box vanilla pudding mix (not

What to do:

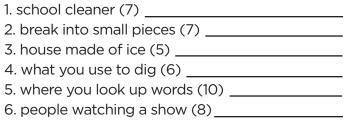
- 1. Prepare cake mix and bake according to package directions in a 9-by-13-inch glass baking dish coated with cooking spray.
- 2. Remove cake from oven and immediately pierce holes in top of cake with a fork. Pour canned pineapple and juice over top. Allow to cool.
- 3. Prepare pudding according to package directions. Spread pudding over top of pineapple. Top with whipped topping and coconut. Chill before serving.




an

7 Little Words for Kids

Use the letters in the boxes to make a word with the same meaning as the clue. The numbers in parentheses represent the number of letters in the solution. Each letter combination can be used only once, but all letter combinations will be necessary to complete the puzzle.





Answers: Janitor, crumble, igloo, shovel, dictionary, audience, store.

Mini Jokes

Greg: What is the sleepiest

mountain in the world? Gretel: Mount Ever-rest!

Sue: Why did the old man refuse to climb the mountain? Sam: He was already over the hill!

Eco Note

Read the labels of the food in your kitchen. Some of it was grown or made in faraway places.

That means a lot of energy was used just to get it to you. With your family, agree to eat at least one locally produced food each week. Visit farmers' markets or farm stands. Click simplesteps.org/eat-local for more information.

adapted with permission from "The New 50 Simple Things Kids Can Do to Save the Earth" by The Earthworks Group, Andrews McMeel Publishing (andrewsmcmeel.com

For later:

Look in your newspaper for notices about July 4 fireworks displays.

Teachers:

For standards-based activities to accompany this feature, visit: bbs.amuniversal.com/teaching_guides.html

Books from The Mini Page are wonderful

resources and make great gifts! See all of our Mini Page products at MiniPageBooks.com, or call **844-426-1256** for more information. Mail payment to: Universal Uclick, Mini Page Books, 1130 Walnut, Kansas City, MO 64106. Include \$4.00 shipping and handling per order.

